ORIGINAL ARTICLE

Malnutrition in Children with Chronic Diarrhea During Early Childhood at A Tertiary Care Hospital, Lahore

AFIFA TANWEER¹, GHAZALA PERVEZ ZAMAN²

1Student at the Department of Food and Nutrition, College of Home Economics, Lahore.

2Professor at the Department of Food and Nutrition, College of Home Economics, Lahore.

Correspondence to: Afifa Tanweer, Department of Food and Nutrition, College of Home Economics, Gulberg, Lahore. E-mail: afifatanweer@yahoo.com, Contact number: 0323-4518605

ABSTRACT

Background: There is a two way relationship between disease and malnutrition. The consequences of malnutrition during formative early years can extend long beyond the disease itself, necessitating the interception of this continuous cycle.

Objective: To assess the nutritional status of children having chronic diarrhea

Materials and Methods: The study was a cross–sectional survey. A purposive sample of 50 chronic diarrhea patients between 1-3 years of age was collected from pediatric outdoor patient department, Sir Ganga Ram Hospital, Lahore. Anthropometric data (height and weight) was compared to the reference population in terms of key malnutrition indices. The data was then analyzed for the frequency as well as severity of malnutrition in the study sample.

Results: Sixty eight percent of the sample was found to be underweight, 56% wasted and 64% stunted. The proportion of severely malnourished individuals (<-3 S.D.) was greater than those who scored <-2 S.D. Severe malnutrition was found to be linked to onset of chronic diarrhea at an early age.

Conclusions: Key anthropometric indices showed malnutrition to be quite prevalent in the sample. The findings suggest a possible link between diarrhea and malnutrition. Nutritional interventions are, therefore, recommended as an important component of health care of such children.

Key words: Chronic diarrhea, frequent infections, severe malnutrition, malnourished children

INTRODUCTION

Diarrhea, the passage of three or more loose/liquid stools per day, is a global health problem. It claims the lives of about 760, 000 children per year and is the second leading cause of under-five mortality¹. Recent report of Pakistan national nutrition survey ² shows a high diarrheal prevalence in Pakistani children.

Persistent/chronic type of diarrhea, whether due to protracted infections ³, mucosal surface damage or digestive enzyme deficiency ⁴, presents major risk of developing malnutrition and related complications⁵, affects the cognitive abilities ^{6, 7} and severely inflicts on the quality of patient's life ⁸.

There is a strong and reciprocal relationship between disease process and malnutrition, which can also be linked to chronic diarrhea. Malnutrition involves stunting, underweight, overweight, and/or micronutrient deficiencies⁹. Several researches indicate that malnourished people have a greater risk of developing diarrheal disease¹⁰⁻¹⁵. This relationship can be attributed to impaired immune function¹⁶ or absorptive in capabilities of malnourished individuals ¹⁷. Malnutrition has also been found to be an outcome of diarrhea. All the

three major anthropometric indices used for measuring children's nutritional status ^{18, 19}, have been found to be influenced by the presence of diarrhea^{20, 21, 22}.

Childhood under-nutrition is responsible for and even long term consequences. According to the World Health Organization ²³, in addition to being responsible for 35% of global under-five deaths, under-nutrition can also affect the capabilities of those who survive. Several routes through which childhood malnutrition affects a person's output throughout the life cycle include decreased immune function ²⁴, reduced cognitive functions ²⁵, shorter adult height, lowered educational achievement and reduced economic productivity ²⁶. Keeping in view the long term effects of childhood malnutrition, the current study was conducted to document malnutrition in children suffering from chronic diarrhea.

MATERIAL AND METHODS

Sample selection

A purposive sample of 50 children with chronic diarrhea, who visited the pediatric outdoor

Malnutrition in Children with Chronic Diarrhea During Early Childhood at A Tertiary Care Hospital, Lahore

patient department, Sir Ganga Ram Hospital, Lahore, was included in the study. The children falling in the selected age group (12 to 36 months) and who were diagnosed as having chronic diarrhea by physician attending the outdoor department were selected.

Data Collection Procedure

Data was collected for a period of 5 weeks (from June 15, 2013 till July 19, 2013). Data regarding basic demographic variables was collected by predesigned, pre-tested questionnaires. Two anthropometric measurements, height and weight, were taken. Height was recorded to the nearest centimeter while weight to the nearest 0.1 kilogram.

Data Analysis

Anthropometric measurements of each subject were plotted on WHO growth charts (height for age, weight for age and weight for height charts) suitable for the age and gender of each child. The three indices were then compared to the reference population using WHO z-score cut off points for malnutrition ²⁷. Mean and standard deviation for quantitative variables and percentages for qualitative variables were calculated.

RESULTS

Sample characteristics

The sample was of 50 children aged 12-36 months with 56% males and 44% females. 76% of the children were between 2 and 3

years of age while 24% were between 1 and 2 vears.

Weight for age scores

Out of the total sample, the number of underweight children was greater than those who had normal weight for age (figure 1). Only 32% of the sample had normal weight for age whereas 68% of the sample was underweight. 44% of the total sample scored <-3 S.D. on weight for age growth charts and so, was severely underweight.

Weight for height scores

Thirty percent of the sample had normal weight for height. More than half (56%) of the sample was wasted. The sample showed a great deviation in weight for height z- scores. 14% scored >1 S.D. and were at risk of becoming overweight, while on other hand 30% showed severe wasting (figure 2).

Height for age scores

Thirty-six percent of the children had normal height for age whereas, 64% were stunted when marked on height for age growth chart (figure 3). Height for age z-score of less than - 3 S.D. was found in 56% of the sample.

• Frequency of chronic diarrhea

Fifty-six percent of the sample had been experiencing chronic diarrheal episodes (prolonged/recurrent) for more than a month. 30% had diarrhea since birth and 14% had it since less than one month. Therefore, 86% of children had been experiencing chronic diarrhea for more than a month.

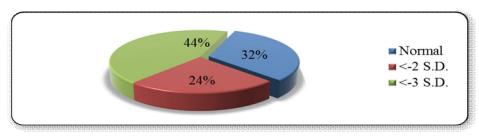


Figure 1: Weight for age z-scores of study sample

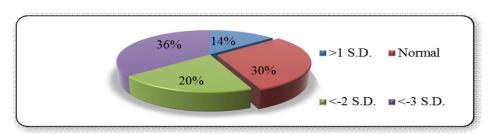


Figure 2: Weight for Height z-scores of study sample

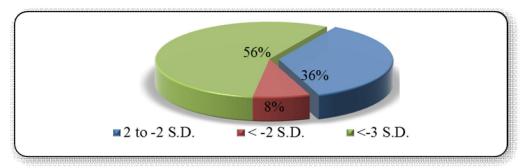


Figure 3: Height for Age z-scores of study sample

Table 1: Severe malnutrition in relation to duration of chronic diarrhea

Duration of diarrhea	Severely stunted	Severely wasted	Severely underweight
Since birth	53.3%	33.3%	46.7%
≥ 1 month	64.3%	35.7%	46.4%
< 1 month	28.6%	28.6%	28.6%

The horizontal entries in the table do not add up to hundred because the vertical variables are mutually overlapping.

The table describes only severe under nutrition (z-score <-3 S.D.), the individuals who scored 2 to <-2 S.D. are excluded from respective anthropometric indices.

• Relationship between severe malnutrition and onset of chronic diarrhea

Out of those children who had been experiencing chronic diarrhea since more than one month or from birth, majority scored < -3 S.D. on all or any of the three anthropometric indicators of malnutrition (table 1).

53.3% of the children who had been experiencing diarrhea from birth were severely stunted. Similarly, 64.3% of those children who had had diarrheal episodes from more than a month were severely stunted and out of those who had diarrhea more recently (less than a month), only 28.6% scored < -3 S.D. on height for age growth chart. The other two anthropometric indices also showed a similar trend, that is severe malnutrition was more prevalent in those who had an earlier onset of chronic diarrhea.

DISCUSSION

The present study was conducted with the objective of assessing nutritional status of children with chronic diarrhea. Recurrent and prolonged diarrhea has been recognized as one of the causes of malnutrition and morbidity ²³ in the

absence of adequate dietary management. Malnutrition, especially during crucial life stages of infancy and childhood, can result in consequences which affect an individual's output throughout the life cycle ²⁶ and impede national development in the long run.

For the purpose of conducting current study, a sample of 50 children with chronic diarrhea was chosen. The selected age range of sample was 12-36 months. 56% of the total sample consisted of males and 44% females. 76% of the sample lied between 1-2 years of age while 24% between 2-3 years of age which means that chronic diarrhea was more common in infants than in older children.

Underweight, wasting and stunting trends indicated a high prevalence of malnutrition in the study sample based on these anthropometric indicators. 68% of the sample was underweight, 56% was wasted and 64% was stunted when compared with WHO reference population. The study was limited to the use of international cut off points for malnutrition due to the lack of local standards.

Only 32% of the total sample was found to have normal weight for age. A total of 68% sample was underweight with 44% severely underweight.

The high prevalence (68%) of low weight for age found in the current study has previously been found by Schimdt et al. ²¹, who established a strong relationship between number of days with diarrhea and low weight for age scores.

56% of the sample was wasted with 36% severely wasted. Lima et al.²⁰ found a significant decrease in weight age and weight height z-scores after persistent diarrheal episode, supporting the current findings of high underweight and wasting prevalence in the study sample.

A total of 64% of the sample was stunted. The incidence of severe stunting was greater (56%) than both severe wasting (36%) and severe underweight (44%). The long term effects of diarrhea on linear growth retardation have previously been studied by Checkley et al. ²².

According to UNICEF ²⁸, height deficits during early life can lead to permanent short stature and failure to achieve adult height in later life, affecting an individual's abilities forever. The current 64% stunting prevalence in children with chronic diarrhea suggests diarrhea to be a possible cause of stunted height though, not supported in study by Lima et al. 20. Height for age, being long term malnutrition indicator, may not be influenced shortly after diarrheal episode but after long standing nutritional deficiencies. In the current study, along with other two indices (severe wasting and underweight), severe stunting was also found to be greater in those who had an earlier onset of chronic diarrhea (table 1). The high malnutrition prevalence in the study sample was supported by Cheema et al. ²⁹, who found 82% of Pakistani celiac disease patients to score below 3rd percentile for weight and height.

The findings of Checkley et al. ²² suggest that partial or complete catch-up growth can follow after control of diarrhea, showing that recurrent or persistent diarrheal episodes may shorten time for catch-up growth and may result in permanent linear growth retardation. Several periodic measurements may be required to assess growth trends of children. However, because of the hospital based cross sectional design adopted for the current study, nutritional status was assessed only once.

The reciprocal relationship of diarrheal disease and malnutrition has been documented by Guerrant et al. ¹³, suggesting that malnutrition can be a cause as well as an outcome of diarrhea. High percentages of underweight, wasted and stunted children in the current sample also support

this relationship, although diarrhea could not be distinguished as a cause or a result of malnutrition.

CONCLUSIONS

The poor nutritional status of children with chronic diarrhea suggests a possible link between the two variables. Although, establishment of cause-effect relationship between malnutrition and diarrhea was beyond the scope of this study, yet the poor nutritional status of study sample suggests consideration of chronic diarrheal control as a way of alleviating childhood malnutrition. Further community based studies may be conducted to document current trends in local population.

REFERENCES

- World Health Organization. Fact sheet N°330 Diarrhoeal disease; 2013. http://www.who.int/mediacentre/factsheets/fs33 0/en/index.html (accessed 7 January 2014)
- Aga Khan University Department of Paediatrics and Child Health, Pakistan Medical Research Council (PMRC), Government of Pakistan (Nutrition Wing, Cabinet Division). (2011). National Nutrition Survey Pakistan 2011.
- Bhutta ZA, Ghishan F, Lindley K, Memon IA, Mittal S, Rhoads JM. Persistent and chronic diarrhea and malabsorption: working group report of the second world congress of pediatric gastroenterology, hepatology, and nutrition. J Pediatr Gastroenterol Nutr 2004, 39: S711-16.
- 4. Zella GC, Israel EJ. Chronic diarrhea in children. *Pediatrics in review* 2012, 33(5): 207-18
- 5. World Health Organization. The Treament of Diarrhoea- A Manual for Physicians and Other Senior Health Workers. Geneva: WHO; 2005.
- Berkman DS, Lescano AG, Gilman RH, Lopez SL, & Black MM. Effects of stunting, diarrhoeal disease, and parasitic infection during infancy on cognition in late childhood: a follow-up study. *The Lancet* 2002, 359(9306): 564-71.
- Lorntz B, Soares AM, Moore SR, Pinkerton R, Gansneder B, Bovbjerg VE., Lima AM. Early childhood diarrhea predicts impaired school performance. *Pediatr Infect Dis J* 2006, 25(6): 513-20.
- 8. Hammer HF. Chronic diarrheal disorders. *Gastroenterology Clinics of North America* 2012, 41(3): 9-10.

- 9. The World Bank. Repositioning Nutrition as Central to Development. Washington, D.C: Author; 2006.
- Mondal D, Haque R, Sack RB, Kirkpatrick BD, & Petri Jr. WA. Attribution of malnutrition to cause-specific diarrheal illness: evidence from a prospective study of preschool children in Mirpur, Dhaka, Bangladesh. The Am J Trop Med Hyg 2009, 80(5): 824-26.
- Hossain S, Iqbal N, Rahman H, Sarwar T, Daula A, Hossain F, & Khalil I. A study on the incidence of infections and infestations among malnourished children of the slum area. *British Journal of Pharmaceutical Research* 2013, 3(4): 929-39.
- Wierzba TF, El-Yazeed RA, Savarino SJ, Mourad, AS, Rao M, Baddour M, Clemens JD. The interrelationship of malnutrition and diarrhea in a periurban area outside Alexandria, Egypt. J Pediatr Gastroenterol Nutr 2001, 32(2): 189-96.
- Guerrant RL, Oriá RB, Moore SR, Oriá MO, & Lima AA. Malnutrition as an enteric infectious disease with long-term effects on child development. *Nutrition Reviews* 2008, 66(9): 487-505.
- 14. Walker CF, Black RE. Micronutrients and diarrheal disease. *Clin Infect Dis* 2007, 45(S1): S73-7.
- Manger MS, Taneja S, Strand TA, Ueland PM, Refsum H, Schneede J, Bhandari N. Poor folate status predicts persistent diarrhea in 6-to 30-month-old north Indian children. *J Nutr* 2011, 141(12): 2226-32.
- United Nations Children's Fund. Lesson 2.5: Causes and most vulnerable to under nutrition; (n.d.). http://www.unicef.org/nutrition/training/2.5/4.ht
 - ml (accessed 16 September 2013).
- 17. Lykke M, Hother AL, Hansen CF, Friis H, Mølgaard C, Michaelsen KF, . . . Thymann T Malnutrition induces gut atrophy and increases hepatic fat infiltration: studies in a pig model of childhood malnutrition. *Am J Transl Res* 2013, 5(5): 543-54.
- 18. Food and Agriculture Organization of the United Nations. Keynote Paper: FAO Methodology for Estimating the Prevalence of Undernourishment. Rome: FAO: 2003.

- United Nations Children's Fund, World Health Organization & The World Bank. Levels and Trends in Malnutrition: UNICEF-WHO-The World Bank Joint Child Malnutrition Estimates; 2012.
- 20. Lima A, Moore S, Barboza M, Soares A, Schleupner M, Newman R, Guerrant R. Persistent diarrhea signals a critical period of increased diarrhea burdens and nutritional shortfalls: a prospective cohort study among children in northeastern Brazil. *J Infect Dis* 2000, 181(5): 1643-51.
- 21. Schmidt WP, Boisson S, Genser B, Barreto ML, Baisley K, Filteau S, & Cairncross S. Weight-for-age z-score as a proxy marker for diarrhea in epidemiological studies. *J Epidemiol Community Health* 2010, 64: 1074-79.
- Checkley W, Epstein LD, Gilman RH, Cabrera L, & Black RE. Effects of acute diarrhea on linear growth in Peruvian children. Am J Epidemiol 2003, 157(2): 166-75.
- 23. World Health Organization. *Indicators for Assessing Infant and Young Child Feeding Practices-Part 3 Country Profiles.* Geneva: WHO; 2010.
- 24. McDade TW, Beck MA, Kuzawa C, & Adair LS. Prenatal under nutrition, postnatal environments, and antibody response to vaccination in adolescence. *Am J Clin Nutr* 2001, 74(4): 543-48.
- 25. Kar BR, Rao SL & Chandramouli BA. Cognitive development in children with chronic protein energy malnutrition. *Behavioral and Brain Functions* 2008, 4(31).
- Victora CG, Adair L, Fall C, Hallal PC, Martorell R, Richter L, & Sachdev HS. Maternal and child undernutrition: consequences for adult health and human capital. *The Lancet* 2008, 371(9609): 340-57.
- 27. World Health Organization. WHO Child Growth Standards: Training Course on Child Growth Assessment. Geneva: WHO; 2008.
- 28. United Nations Children's Fund. *Improving Child Nutrition- The Achievable Imperative for Global Progress.* New York: UNICEF; 2013.
- 29. Cheema HA, Arshad R, Zaidi Z. Celiac Disease- an under reported entity in northern Pakistan. *Pak Pediatr J* 2013, 37(2): 86-90.